Path Staires Sight Vords

Stare at the cards until you see the pair!



Free version contains list 1 only. If you enjoyed this game, please consider purchasing the full version or the bundle, which includes the second hundred words as well! Thanks, and enjoy!

-Meredith

Pair Stare Game: Fry First Hundred

What a fun way to practice and review sight words! I have included four games, each with 25 of the first hundred Fry words. Set one also includes the numbers I-6, while sets 2 through 4 include six words from the previous list for extra review. Each deck has 30 cards. Six words are on each card. Find the one and only common word on both cards. It's more challenging than you might think! Each card includes a small gray code with which list it is, and each list varies in font and/or color for easier sorting in case they get mixed up!

Print, laminate (optional), and cut along the lines.

Solo Play: Pick two cards. Look at both cards closely until you find the word that is the same on both cards. When you find the pair, put those cards in a stack and take two more.

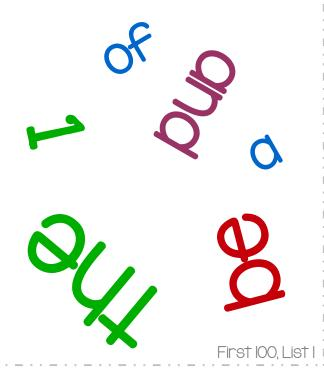
Two or more players: Each player gets one card (face up). A card from the remaining stack is placed in the center of the table. The first person to see a match gets the card in the center and adds it on top of their previous card. Play continues like this until the deck of cards is empty. The player with the most cards wins.

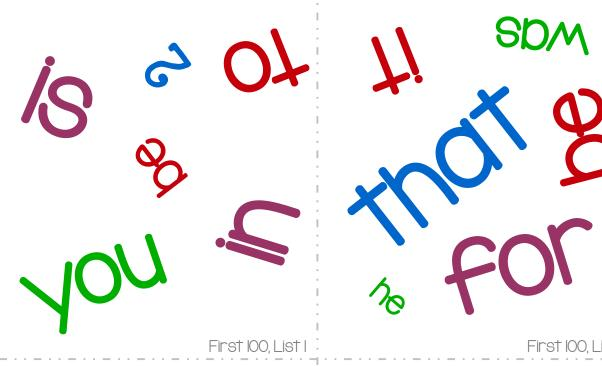
Alternate way to play with two or more: Each player draws a card face down and then on the count of three flips it over. The first person to spot a pair on any two cards gets those two cards, and any remaining cards get placed in the bottom of the deck.

Whole class play (up to 30 students, with a means to project the card): Each student gets a word from the list. Going through the deck one card at a time, when a student sees their word, they can call it out. Break into teams if you keep score of which team calls out their word first.

List I	List 2*	List 3*	List 4*
а	all	about	been
and	an	go	called
are	but	has	come
as	by	her	could
at	can	him	day
be	do	into	diá
for	each	like	down
from	had	look	find
have	how	make	first
he	if	many	ge†
his	not	more	long
on	one	other	made
I	or	out	may
in	said	s ee	mý
is	she	SO	number
i†	their	some	no
that	there	them	now
the	use	then	Oil
they	we	these	part
this	were	time	people
to	what	†wo	. sit
of	when	up	than
was	which	₩ill	water
with	words	would	way
you	your	write	who
Plus: I, 2, 3,	Plus: with, they,	Plus: were, said,	Plus: would, some,
4, 5, 6	this, have,	what, which,	many, these,
	from, be	your, when	other, write

^{*}Included in the full version of this product.







First 100, List I


First 100, List 1

8 1941

0h 0n First 100, List







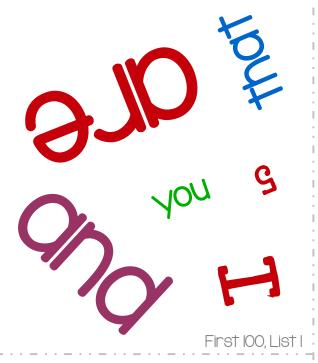
NO/


\$ 5 4D

Signation Light

First 100, List I







for and a solution of the solu

HTP-

Show his First 100, List 1





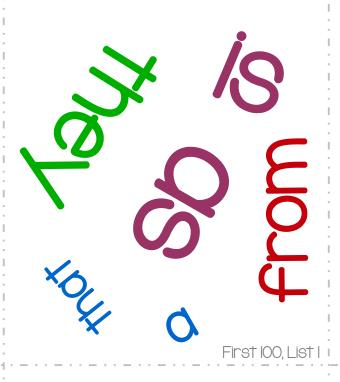


First 100, List 1

First 100, List I

his FLOW

First 100, List 1



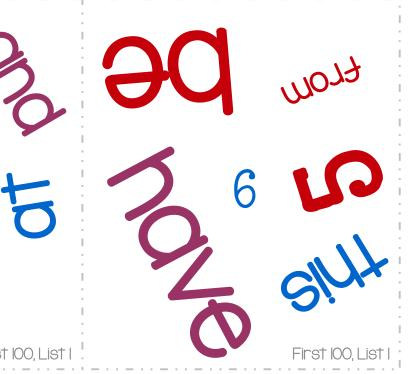




First 100, List 1



S First 100, List I



PAIR STARE RECORDING SHEE	ET Write the pairs you found	
NAME:		©20H Meredith Anderson

Credits

Ink n Little Things
Kimberly Geswein Fonts
Jessica Stanford
Kevin and Amanda











Thank you so much for your download! If you enjoyed this game, don't forget to come back and rate it on TpT!

Looking for teaching ideas and tips? Visit me at my blog: manager

Terms of Use: © 2013 Meredith Anderson. Purchase of this product gives the buyer the right to reproduce the pages for ONE classroom only. Duplication for more than one classroom (such as another teacher or grade level) requires the purchase of additional licenses. Thank you! Please remember to come back and leave feedback at my TPT store to earn your TPT credits!

http://www.teacherspayteachers.com/Store/Meredith-Anderson